

# **Benchtop High-Speed Centrifuge**

LX-185T100-J



## **Scope of Application:**

Mainly applied to the experimental processes of collecting, separating, and purifying samples such as cells, macromolecular proteins, body fluids, DNA/RNA, plasmids, and viruses. Widely used in universities, third party testing organizations, disease prevention, medical and health, biological pharmaceutical and other related fields.



Wide range of rotors for application flexibility, compatible with tubes/bottles from 0.2 ml to 100ml



Fast sample processing at maximum speeds of up to 18,500 rpm  $(30,130 \times g)$ 



Optimized sound design for low noise levels (≤ 63dB(A))

Qingdao Haier Biomedical Technology Co., Ltd.

No.280 Feng Yuan Road, High-tech Zone, Qingdao, 266111, P.R. China E-mail: inquiry@haierbiomedical.com Website: www.haiermedical.com





















#### **Product Features**



Wide range of rotors for application flexibility, compatible with tubes/bottles from 0.2 ml to 100ml



Optimized sound design for low noise levels (≤ 63dB(A))



Fast sample processing at maximum speeds of up to 18,500 rpm (30,130 xg)



Automatic rotor identification locks the maximum rotational speed to prevent overspeed operation



Use of brushless induction motors to provide maintenance-free operation, eliminating carbon particle emissions



Real time loading imbalance detection, immediate shutdown protection in case of imbalance



#### Intuitive Interface



the wide viewing angle more comfortable and practical for users of all heights.



9 acceleration + 10 deceleration stages



Quick recall of up to 99 programs for quick run start by routine users



The speed, centrifugal force, time and temperature can be changed by user during the centrifugation process.

Target speed/centrifugal force/time and real-time operation data display.

Screen lock function to prevent press errors



One key to recall stored programs for more convenient operation

Acceleration/Decelera tion rates





#### **Product Parts**





#### **Specifications**

Model	Maximum Capacity	Speed Range (rpm)	Max RCF (xg)	Speed Accuracy (rpm)	Time Setting Range	Display	Noise dB (A)	Power Supply (V/Hz)
LX-185T100-J	6*100ml	500-18,500		±10	1s-99h/59min (1s/1min increment)	LED		220~240/50/60

Power (W)	Exterior Dimensions (W*D*H) (mm)	Lid Opening Height (mm)	Net Weight (kg)	Packing Dimensions (W*D*H)(mm)	Gross Weight (kg)	Certification
500	440*600*346	795	47	495*670*380	51	CE





### Fixed-Angle Rotor



BE No.	BE12CK000	BE12CL000	BE12CH000	BE12DF001	BE12DH001	BE12DJ001
Туре	Sealed	Sealed	Sealed	Sealed	Sealed	Sealed
Max Capacity	12*1.5/2ml	24*1.5/2ml	48*1.5/2ml	12*5ml	12*10ml	8*15ml
Max RCF (xg)	25,636	30,130	19,083	20,124	15,547	14,972
Max Speed (rpm)	18,500	17,500	13,000	15,000	12,500	12,000
Tubes per Rotor	12	24	48	12	12	8
Tube						To the same of the
Max Tube Capacity (ml)	1.5/2	1.5/2	1.5/2	5	10	15
Max Tube Dimensions (Ø xL mm)	11*38	11*38	11*38	13.5*75	16*86	17*121
Tube Type	Round /Conical bottom	Round /Conical bottom	Round /Conical bottom	Round bottom	Round bottom	Conical bottom





### Fixed-Angle Rotor













BE No.	BE12DG001	BE12DK001	BE12E6000	BE12DE001	BE12DD001	BE12DC001
Туре	Sealed	Sealed	Sealed	Steel sleeve	Steel sleeve	Steel sleeve
Max Capacity	6*50ml	6*50ml	12*8*0.2ml	18*15ml	6*50/15ml	6*100ml
Max RCF (xg)	15,616	16,421	14,891	3,577	3,577	3,348
Max Speed (rpm)	12,000	12,000	12,000	5,000	5,000	4,800
Tubes per Rotor	6	6	12	18	6 pcs(50ml) 6 pcs(15ml)	6
Tube		рининин		Distribution (T)		
Max Tube Capacity (ml)	50	50	0.2	15	50(15)	100
Max Tube Dimensions (Ø xL mm)	29*105	29*118	6*18	17*121	29*118 17*121	41*120
Tube Type	Round bottom	Conical bottom	PCR	Round/Conical bottom	Round /Conical bottom	Round bottom

#### Adapter(Sets of 6) for BE12DK001

BE No.	BE12JC002	
Max Capacity (ml)	15	
Tube	Timestally	
Max Tube Dimensions (Ø x L mm)	17*121	
Tube Type	Conical bottom	





### **Swing-Out Rotor**



Swing-Out Rotor Block



BE No.	BE12FR001
Max. RCF (xg)	3,347
Max. speed (rpm)	4,600





BE No.	BE12H1000
Max Capacity	5*10ml
Tubes per bucket/rotor	5/20
Tube	
Max Tube Dimensions (Ø x L mm)	16*106
Tube Type	Large blood collection tube ( <b>Φ</b> 16mm

#### Adapter (Sets of 50) for BE12H1000

BE No.	BE12JN001	
Max Capacity	5	
Tube		
Max Tube Dimensions (Ø x L mm)	13*75	
Tube Type	Small blood collection tube	-





Swing-Out Rotor Block



BE No.	BE12FR001
Max. RCF (xg)	3,347
Max. speed (rpm)	4,600

Bucket (Sets of 4)



BE No.	BE12H2000
Max Capacity	2*15ml
Tubes per bucket/rotor	2/8
Tube	William Co
Max Tube Dimensions (Ø x L mm)	17*121
Tube Type	Conical bottom





### **Swing-Out Rotor**







BE No.	BE12FR001
Max. RCF (xg)	3,347
Max. speed (rpm)	4,600

**Bucket** (Sets of 4)



BE12H3000
50
1/4
(фининали)
29*118
Conical bottom



Swing-Out Rotor Block



BE No.	BE12FR001		
Max. RCF (xg)	3,347		
Max. speed (rpm)	4,600		

**Bucket** (Sets of 4)





BE No.	BE12G7000	BE12J1004
Max Capacity (r	<b>ml)</b> 100	NA
Bucket Type	Flat bottom	NA















BE No.	BE12JU003	BE12JV003	BE12JW003*	BE12JX003	BE12JY003	BE12JZ003	BE12J0004
Max Capacity	100ml	50ml	2*15ml	15ml	4*10ml	4*5/7ml	4*1.5/2ml
Tubes per adapter/rotor	1/4	1/4	2/8	1/4	4/16	4/16	4/16
Tube		<b>Виневинне</b>	THEORIEGE CO.	теоэнгоэн (Т)			ð
Max Tube Dimensions (Ø x L mm)	41*120	29*118	17*121	17*121	16*106	13*75/106	11*38

**Tube Type** 

Round bottom Conical bottom Conical bottom Conical bottom

Large blood collection tube collection tube

(**Φ**16mm)



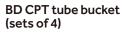
### **Swing-Out Rotor**



Swing-Out Rotor Block



BE No.	BE12FR001		
Max. RCF (xg)	3,347		
Max. speed (rpm)	4,600		



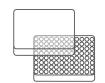


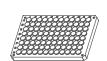
BE No.	BE12G6000
Max Capacity (ml)	8
Tubes per bucket/rotor	1/4
Tube	
Max Tube Dimensions (Ø x L mm)	16*130
Tube Type	Round bottom

BE No.	BE12CJ000	
Max. RCF (xg)	2,245	10 1
Max. speed (rpm)	4,500	50 . 60
Max Capacity	2 plates	The Co
Bucket Type	Rectangular bottom	Plate Swing-Out Rotor

Plates for BE12CJ000









Plates per rotor	2	2	2	2
W*D*H (mm)	128*86*15	128*86*17.5	128*86*20	128*86*44.5
Plate Type	MTP (without lid)	MTP (with lid)	PCR plate 96-fold	DWP