## **Haier** Biomedical Intelligent Protection of Life Science

**Laboratory Protection** Clean Air





Qingdao Haier Biomedical Co.,Ltd.

No.280 Feng Yuan Road, High-tech Zone, Qingdao, 266109, P.R. China Tel: +86-0532-88935593













right of final interpretation of this brochure, please contact us for any further information if required.

# CONTENT

•	Quality Control         Certification         QC - Tests and Inspections         Patented Technologies	02 02
•	Introducing Pharmacy Intravenous Admixture Services	03
•	Biological Safety Cabinets and Clean Bench Differences	04
•	Selection Guide for Biological Safety Cabinets	04
•	Smart IoT Series	05 09 19
•	Haier Biomedical Safety Cabinet, Type B2	23
	Classic Series Type B	23
•	Haier Biomedical Clean Bench/Laminar Flow	25
•	Standard Operational Procedures for Safety Cabinets	27
•	Summary of Specifications	30
•	Haier Biomedical Global Sales Network	31
•	Customers and Applications	33

### Certifications, Quality Control, Patented Technologies













Safety certification to EN 61010

EMC certification EN 61326


Certified EU EN 12469 for Biological Safety Cabinets

Certified Chinese medical device registration YY-0569

ISO 13485:2016 and ISO 9001:2015 Certified Company

### Strict QC Tests and Pre-delivery Inspections











Interior light checks



Workbench vibration checks



Filter integrity testing



### • Patented Technologies



automatically once people leave for 15 minutes)



Intelligent constant air velocity



monitoring service life of filters



UV lamp one-touch



Prevent airflow from overflowing

### Safe Admixture Solution for Medicine

### Typical Application for PIVAS (Pharmacy Intravenous Admixture Service)

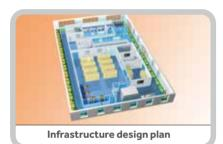
Haier Biomedical clean bench ensures a superior cleanliness environment while the technical specialists /medical staff perform the admixture of intravenous fluid for PIVAS.







### Introduction to Safe System Solution for PIVAS







### **Complete Safe Solution for PIVAS**







- Drug storehouse
- Admixture and preparation area
- Finished product area
- Common drugs and nutrients admixture room
- Antibiotics and cytotoxic drugs admixture room

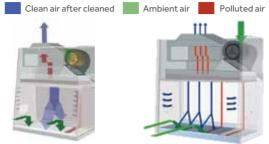
- Biological safety cabinets Horizontal flow clean benches
- Computers • TVs
- Washing machines

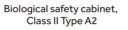
- Drug baskets
- Shelves
- Printers, bar codes


- Drug admixture and prescription system
- Drug management system

### Differences between Biological Safety Cabinet and Clean Bench


### **Working Principles**











Clean bench, horizontal airflow

### **Functions**

Product category	Airflow circulation	Applications	Air supply mode	Filter	Operator protection	Sample protection	Environment protection
Biological safety cabinet, Class II, Type A2	70% circulated, 30% discharged	Operation of pathogenic	Negative pressure	High efficiency	112	112	892
Biological safety cabinet, Class II, Type B2	100% discharged to outdoor space	bacteria, mold, yeast and other hazardous samples	(Air pulled into cabinet)	riigiremciency	4	4	4
Vertical flow clean bench	100% discharged to indoor space	Operation of non-hazardous	Positive pressure	High efficiency		~	
Horizontal flow clean bench	100% discharged to indoor space	bacteria, PIVAS	(Supply air to space outside of cabinet)	nigh efficiency	×	4	*

### Model Selection Guide for Biological Safety Cabinet

Biological safety cabinet,

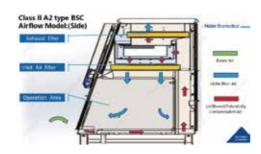
Class II Type B2

	Applications	Class II, Type A2	Class II, Type A2 + Discharge Ducting	Class II, Type B2
	Sterilized culture medium preparation	✓	<b>✓</b>	<b>/</b>
	Non-biohazard culture medium preparation	1	1	1
	Culture	1	<b>/</b>	1
	Non-biohazard tissue culture	1	<b>✓</b>	1
Biotechnology	Tissue culture	1	<b>/</b>	1
Dioteciniology	Plant tissue culture	1	<b>/</b>	1
	Blood composition analysis	1	<b>✓</b>	1
	Human tissue research	1	<b>✓</b>	1
	PCR	1	<b>✓</b>	1
	Sterilized culture medium preparation	1	<b>✓</b>	1
	Non-biohazard culture medium preparation	1	1	1
	Culture	1	1	1
	Odorous substance culture		1	1
	Non-biohazard culture	1	1	1
	Isolated clinical specimen	1	1	1
Microorganism	Blood analysis	1	<b>✓</b>	1
	QA/QC	1	1	1
	Non-volatile toxic substance staining	1	<b>✓</b>	1
	Trace-volatile toxic substance staining		<b>✓</b>	1
	Non-volatile substance radioisotope labelling	1	<b>✓</b>	1
	Trace-volatile substance radioisotope labelling		1	1
Medicine	Anticancer drug preparation		1	1
Pieulcine	Trace-volatile substance preparation		<b>/</b>	1
Routine	Cell/tissue fixation/staining		1	1
research	Toxic powder/suspended solids	1	1	1

### Microbiological Safety Cabinet Applications

Class II microbiological safety cabinets protect the operator, sample and environment from harmful exposure to biohazards and can be used within a broad range of laboratory settings including hospitals, life science research, pharmaceutical, cosmetics and related industries.

Suitable for cell, microorganism and animal related applications, for example stem cell research, blood disease, regenerative medicine research, clinical pathology, sterile pharmacy compounding, sewage treatment and soil analysis.



The biosafety cabinet is a negative pressure filtration and exhaust cabinet used to prevent the operator from being exposed to the bio-aerosol generated during the experiment, ultimately to ensure the protection of operators, samples and environment.

The front window and the cabinet are surrounded by negative pressure to protect the operator



The exhausted air passes through the exhaust filter to realize the environment protection

The air in operating space passes through the down flow filter to realize the sample protection

### Biological Safety Cabinet: Smart IoT Series

Haier Biomedical's Smart IoT series of Class II microbiological safety cabinets provide life science, pharmaceutical, medical and healthcare professionals with 3 layers of protection – personnel, product and environment.

### Dual DC Fans

Two high quality DC fans are adopted to ensure high reliability while lowering noise output and conserving energy, giving a 50% energy saving when compared with traditional AC

The fans can supply air at a constant velocity by eliminating the effects of voltage fluctuation on the RPM. Each of them can independently regulate the air supply volume and air exhaust volume, to ensure the optimal matching between the air flows.



#### Optional Electric Sash

An electric lifting glass sash is available which is operated by a foot switch. The door can be opened or closed easily, simplifying the operation of sash and improving the work efficiency.



### Dual Cameras

As an option, two surveillance cameras can monitor and record the conditions at each side of the working area. The camera is positioned to avoid any splashback within the working area, minimizing cleaning required.

### • Intelligent IoT module

An IoT module is an option available to enable users to simply manage the biosafety cabinets, any time anywhere, using our APP. The system monitors the cabinet in real-time and alerts in the event of any abnormal alarms. Users can view operational parameters, operation performance curves, event and alarm records as well as other useful information.



### **Ergonomic Design**

### • 10° Inclination

The ergonomic design of the front interface at a 10° angle of inclination to ensure more comfortable operation.



### • Stainless Steel Arm Rest

Designed for comfort, the armrest helps to reduce fatique and the leakproof structure ensures spillages do not seep into armrest.




### • Dropdown Front Sash Window

Remove the armrest and drop down the front window to clean the upper edge of glass conveniently, without leaving any blind spots.



### • One-piece Workbench

A platform-type workbench is equipped with two stainless steel foldable lifting handles. Large collecting basin protects entire work area from leaks.



### • One-Touch UV Lamp Operation

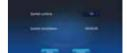
UV lamp records and remembers users' setting and habits and can be preset with a startup delay with one-key operation for ease and convenience.



### • IP 44 Rated Power Sockets with Timer

The sockets can be programmed to supply power at a specified time to meet the users' demands for timing of experiments.








### Universal Casters with Built-in Threaded Supporting Legs

The stand is designed with universal casters for manoeuvrability and built-in treaded supporting legs help prevent contamination.



### Biological Safety Cabinet: Smart IoT Series

### **Product Configuration**



### **Specifications**

Model	Power (VA)	Downflow Velocity(m/s)	Inflow Velocity(m/s)	Fluorescent Lamp Intensity(Lux)	Net/Gross Weight(approx)	Interior Dimension (W*D*H)	Exterior Dimension (W*D*H)	Packing Dimension (W*D*H)	Container load (20'/40'/40'H)	Support Stand	Certification	
HR1200-IIA2-X	1600	0.3	0.45	≥1300	280/340(kg)	1230*600*655(mm)	1336*790*2120(mm)	1400*925*1665(mm)	8/16/16	680-900mm	NMPA(CFDA), CE,TUV SUD Mark	
TIRTIZOO IIAZ X	1000	0.5	0.43	21300	617.3/749.6(lbs)	48.4*23.6*25.8(in)	52.6*31.1*83.5(in)	55.1*36.4*65.6(in)	0,10,10	adjustbale		
HR1500-IIA2-X	1670	0.3	0.45	≥1300	320/400(kg)	1530*600*655(mm)	1636*790*2120(mm)	1700*925*1665(mm)	6/12/12	680-900mm adjustbale	NMPA(CFDA), CE,TUV SUD Mark	
TIN1300-IIA2-X	1070	0.5	0.43	21300	705.5/881.8(lbs)	60.2*23.6*25.8(in)	64.4*31.1*83.5(in)	66.9*36.4*65.6(in)	0/12/12			
HR1800-IIA2-X	1850	0.3	0.45	≥1100	380/465(kg)	1830*600*655(mm)	1936*790*2120(mm)	2000*925*1665(mm)	6/12/12	680-900mm	NMPA(CFDA),	
TIKLIOOD IIAZ X	1830	0.3	0.45		837.8/1025.1(lbs)	72.0*23.6*25.8(in)	76.2*31.1*83.5(in)	78.7*36.4*65.6(in)	7,,	adjustbale	CE,TUV SUD Mark	

Stainless Steel Arm Rest is removable, width of 60mm






Gas tap (yellow)

Compressed air tap (blue)

Vacuum tap (grey)

Water tap (green)









1.5mm thick workbench and

316 stainless steel workbench and liner

VHP sterilization kit

Type A2 BSC exhaust hood









Activated carbon kit

Europe, UK and USA standard power supply receptacles

Europe, UK and USA standard power supply plugs

IR sterilizer

### Biological Safety Cabinet: Intelligent Series

### Intelligent

### Constant airflow velocity

The hot-bulb airflow velocity transducer performs real-time monitoring of the air velocity of the working area, compares it with the standard air velocity, and keeps a constant air velocity in the cabinet by regulating the fan speed with a microcomputer system.

### **Energy Conservation**

#### Human body sensing and energy conservation

Under the intelligent mode, when the human body sensor module detects no operator in the operation area for 15 minutes, the microcomputer will automatically switch the safety cabinet into the LNS energy saving green mode to reduce the noise level, save energy and prolong the service life of filter.



### **Ergonomic**

### • 10° inclination design of cabinet body

The front operation interface has an ergonomic design of  $10^\circ$  inclination for ensuring more comfortable operation.



### • Stainless steel arm rest

A comfortable platform-type armrest can reduce hand and arm fatigue.



### Drop-down front window


Remove the armrest and drop down the front window to clean the upper edge of glass conveniently, without leaving any blind spots.



### V-shaped air inlet

The V-shaped air inlet can prevent the samples or arms of operator from blocking the air flow.

The work surface can be easily lifted using the handles for cleaning purposes.



### • One-Touch UV Lamp Operation

UV lamp records and remembers users' setting and habits and can be preset with a startup delay with one-key operation for ease and convenience.



### • IP 44 Rated Power Sockets with Timer

The sockets can be programmed to supply power at a specified time to meet the users' demands for timing of experiments.





### • Universal Casters with Built-in Threaded Supporting Legs

The stand is designed with universal casters for manoeuvrability and built-in treaded supporting legs help prevent contamination.



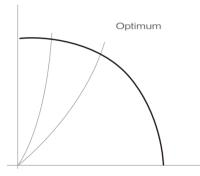
### **Key Components**

### Ultra-Low Particulate Air (ULPA) Filter (U15)

- The ULPA filter made from moisture-proof and fireproof glass fibers has efficiency up to 99.9995% when filtering 0.12µm solid particles, fully meeting the cleanliness requirements of USA FED STD 209E Grade 1 (or ISO 14644-1 Grade 3).
- ULPA filter ensures vertical air flow to the workbench, preventing the samples from being contaminated.
- The filter can be scanned point by point to ensure high performance, reliability and safety.

### • Maintenance-free fan system

- Forward centrifugal fan with air inflows at both sides of motor, reduces noise to a very low level
- The fan self-cools to ensure high reliability and low energy consumption
- Optimal balance between air supply and energy consumption
- Stable air flow for safety cabinet upon precise control of fan operation





### Safe

#### Abnormal operation condition alarm

Audible and visual alarms in form of voice or text will be present when air turbulence level exceeds 20% and door height (high or low) or work area temperature exceeds limits.

### Patented technology: filter end-of-life reminder

Pressure transducer monitors the resistance variation of filter to determine the remaining life of filter and will remind the user by warning when the remaining life is below 10%.

### Patented technology: UV lamp end-of-life reminder

The microcomputer will add up the service time of UV lamp, and will remind by warning the user to replace the UV lamp when its remaining life is less than 10%.

#### • Interlocking feature to ensure maximum safety and reliability

- Patented technology: UV lamp interlocking control
   UV lamp, front window, fan and interior light operation are interlocked together to protect against harmful UV rays and to prevent leakage of microorganisms.
- For Type A2 safety cabinet with internal & external fans interlocked, the external fan will be activated first when the safety cabinet is powered on and the internal fan will be deactivated first when the safety cabinet is powered off. When the air inflow is lower than the limit, the internal fan will be deactivated and the external fan will continue working, while users are alerted by the audible and visual alarms. When the internal fan is deactivated during working, the external fan will continue working, accompanied with audible and visual alarms.

#### **Professional**

### • Digital display of operating parameters

Real-time digital display of down flow, inflow, exhaust volume, working area temperature, filter remaining life, UV lamp remaining life, negative pressure and positive pressure.



### • Key component failure alarm

Audible and visual alarms will be given in case of any failures in the airflow velocity sensor, pressure sensor, temperature sensor, microcomputer board or air flow valve, indicating the nature of failure in voice or text.



### Biological Safety Cabinet: Intelligent Series with Single Exhaust Filter

### **Product Configuration**



### **Specifications**

Model	Power (VA)	Downf low Velocity (m/s)	Velocity	Fluorescent Lamp Intensity(Lux)	Net/Gross Weight (approx)	Interior Dimension (W*D*H)	Exterior Dimension (W*D*H)	Packing Dimension (W*D*H)	Container load (20'/40'/40'H)	Certification
					290/310(kg)	920*620*650(mm)	1080*790*2160(mm)	1145*920*1690(mm)	12/24/24	NMPA(CFDA), CE.
HR900-IIA2	1400	0.33	0.55	≥900	639.3/683.4(lbs	36.2*24.4*25.6(in)	42.5*31.1*85.0(in)	45.1*36.2*66.5(in)		TUV SUD Mark
					320/339(kg)	1220*620*650 (mm)	1380*790*2160(mm)	1470*920*1690(mm)	8/16/16	NMPA(CFDA),
HR1200-IIA2	1500	0.34	0.55	≥900	705.5/747(lbs)	48.0*24.4*25.6(in)	54.3*31.1*85.0(in)	57.9*36.2*66.5(in)	8/10/10	CE, TUV SUD Mark
					350/393(kg)	1520*620*650(mm)	1680*790*2160(mm)	1755*920*1690(mm)		NMPA(CFDA),
HR1500-IIA2	1900	0.31	0.55	≥900	771.6/866.4(lbs)	59.9*24.4*25.6(in)	66.1*31.1*85.0(in)	69.1*36.2*66.5(in)	6/12/12	CE, TUV SUD Mark

Stainless Steel Arm Rest is removable, width of 60 mm







Gas tap (yellow)

Compressed air tap (blue)

Vacuum tap (grey)

Water tap (green)



1.5mm thick workbench and liner



316 stainless steel workbench and liner



VHP sterilization kit



Type A2 BSC exhaust hood





IR sterilizer



Europe, UK and USA standard power supply receptacles



Europe, UK and USA standard power supply plugs

### Biological Safety Cabinet: Intelligent Series with Dual Exhaust Filter & Dual Fans- HR1200-IIA2-D

### **Product Advantages**

Developed for overseas requirements for dual exhaust filtered biosafety cabinets and manufactured to BS EN12469. The model HR1200-IIA2-D is a smart, energy-efficient and high-performance biosafety cabinet offering 3-levels of protection – personnel, samples and environment.

- Adopts energy-efficient and low-noise fans
- ULPA filters
- 10 design and glass-sided structure provides more comfortable working and improves light to reduce eye stress and fatigue.
- · Additional standard features include adjustable stand, UV and waterproof electrical sockets



### **Features**

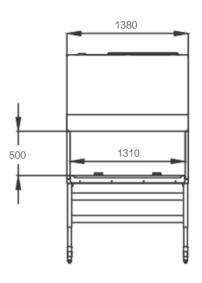
- The main filter uses damp-proof, fire-proof glass fiber ULPA filter. Filtering efficiency for ≥0.12µm particulate matter is ≥99.9995% for cleaner air and safer samples.
- DC fan operates with lower noise and better air flow uniformity.
- LCD screen displays various parameters and clear operational conditions.
- UV lamp can be set with one single key to activate/deactivate automatically at specified sterilization intervals from 0min to 24h, to minimize the waiting time.
- The product features a system for interlocking the ultraviolet sterilization, fluorescent lamp, front window and fan motor with each
- Multiple audible and visual alarms: hardware malfunction alarm, operating parameter overrun alarm, filter/UV lamp lifecycle ending alarm, etc.
- Patented water-proof receptacle timer: two water-proof receptacles can be automatically powered on/off by the timer.

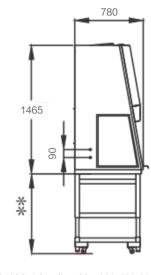
### **Ergonomic Design**

- 10° angled front design provides a comfortable work space for operators.
- Adjustable stand (680-900mm) with recessed mechanism to reduce risk of contamination.
- Universal caster for convenient moving.

- Drop-down front window design for easier cleaning of the upper edge of glass.
- Removable armrest reduces fatigue and does not interfere with air inflow.
- Optional accessories include water valves, air valves, electronic sash window and electric adjustable stand

#### **Structure and Dimensions**





\*Stand with height adjustable within 680-900mm

### **Specifications**

Model	Main Filter Typical Efficiency	Downf low Velocity (m/s)	Inflow Velocity (m/s)	Fluorescent Lamp Intensity(Lux)	External Dimension (W*D*H)	Packing Dimension (W*D*H)	Support Stand
HR1200-IIA2-D	ULPA ,U15,99.9995% @0.12um	0.30	0.45	≥1000		1470*920*1690(mm) 57.9*36.2*66.5(in)	

### Biological Safety Cabinet:

### Intelligent Series with Single Exhaust Filter & Dual Fans-HR1200-IIA2-S

### **Product Advantages**

Developed and manufactured to meet BS EN12469. The model HR1200-IIA2-S is an energy-efficient and high-performance biosafety cabinet offering 3-levels of protection - personnel, samples and environment.

- Adopts energy-efficient and low-noise fans
- HEPA filter
- 10° design and glass-sided structure provides more comfortable working and improves light to reduce eye stress and fatigue.
- Additional standard features include adjustable stand, UV and waterproof electrical sockets



to clean.

to sterilize and clean.

### **Features**

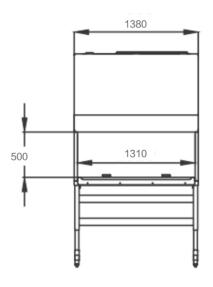
- The main filter uses damp-proof, fire-proof glass fiber HEPA filter. Filtering efficiency for ≥0.3µm particulate matter is ≥99.995% for cleaner air and safer samples.
- Dual DC fans operate with lower noise and better air flow uniformity.
- LCD screen displays various parameters and clear operational conditions.
- UV lamp can be set with one single key to activate/deactivate automatically at specified sterilization intervals from 0min to 24h,
- The product features a system for interlocking the ultraviolet sterilization, fluorescent lamp, front window and fan motor with
- Multiple audible and visual alarms: hardware malfunction alarm, operating parameter overrun alarm, filter/UV lamp lifecycle
- Patented water-proof receptacle timer: two water-proof receptacles can be automatically powered on/off by the timer.

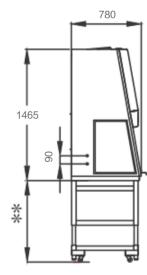
### **Ergonomic Design**

- 10° angled front design provides a comfortable work space for
- Adjustable stand (680-900mm) with recessed mechanism to reduce risk of contamination.
- Universal caster for convenient moving.

- Drop-down front window design for easier cleaning of the upper edge of glass.
- Removable armrest reduces fatigue and does not interfere
- Optional accessories include water valves, air valves, electronic sash window and electric adjustable stand

### **Structure and Dimensions**





<sup>\*\*</sup> Stand with height adjustable within 680-900mm

### **Specifications**

Model	Filter Typical Efficiency	Downf low Velocity (m/s)	Inflow Velocity (m/s)	Fluorescent Lamp Intensity(Lux)	Internal Dimension (W*D*H)	External Dimension (W*D*H)	Packing Dimension (W*D*H)	Support Stand
HR1200-IIA2-S	HEPA , H14,99.995% (@0.3um	0.30	0.45	≥1000		1380*780*2160(mm) 54.3*30.7*85.0(in)		


### Biological Safety Cabinet: Classic Series, Type A2

### **Product Advantages**

- Digital LCD screen
- Real-time display of key parameters: down-flow velocity, inflow velocity, airflow volume, static pressure, negative pressure, accumulative running time of fan, accumulative running time of UV lamp, and remaining life of filter.
- Audible and visual alarms for abnormal parameters
- Clock setting function
- UV lamp sterilization function
- Quality 304 stainless steel work surface without screws, no accumulation of contaminant
- Dismountable air in-flow plate, easy to clean and sterilize
- The internal walls on three sides of operation area is constructed by a single plate, and the 12mm arc angle corner for optimal cleaning
- The volume of liquid tank is over 4L, equipped with outlet valve for convenient cleaning and maintenance
- Patented air flow blocking technology is adopted at the upper edge and both edges of front window to eliminate the exposure of microorganism.







BIOLOGICAL SAFETY CABINET

### **Ergonomic**

#### UV Lamp One-touch Operation

The UV Lamp can remember the user's settings and use habits, and can be preset with a certain startup delay just by pressing down one key, to save more time for the user.

### • Universal Casters with Built-in Threaded Supporting Legs

The stand is designed with universal casters for manoeuvrability and built-in treaded supporting legs help prevent contamination.

### **Professional**

### • Digital display of operating parameters

Real-time digital display of down flow, inflow, exhaust volume, filter remaining life, UV lamp remaining life, negative pressure and positive pressure.



### Abnormal operation condition alarm

Audible and visual alarms in form of voice or text will be present when air turbulence level exceeds 20% and door height (high or low).

### Filter end-of-life reminder

Pressure transducer monitors the resistance variation of filter to determine the remaining life of filter and reminds the user by warning when the remaining life is below 10%.

#### • UV lamp end-of-life reminder

The microcomputer records service times of the UV lamp and will alert the user to replace the UV lamp when its remaining life is less than 10%.

### • Interlocking feature to ensure high safety and reliability

- Patented technology: UV lamp interlocking control
   UV lamp, front window, fan and interior light operation are interlocked together to protect against harmful UV rays and to prevent leakage of microorganisms.
- For Type A2 safety cabinet with internal & external fans interlocked, the external fan will be activated first when the safety cabinet is powered on, and the internal fan will be deactivated first when the safety cabinet is powered off. When the air inflow is lower than the limit, the internal fan will be deactivated and the external fan will continue working, while users are alerted by the audible and visual alarms. When the internal fan is deactivated during working, the external fan will continue working, accompanied with audible and visual alarms.


### **Key Components**

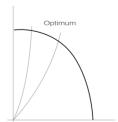
### • Ultra-Low Particulate Air (ULPA) Filter (U15)

- The ULPA filter made from moisture-proof and fireproof glass fibers with an efficiency up to 99.9995% filtering 0.12µm solid particles, fully meeting the cleanliness requirements of USA FED STD 209E Grade 1 (and ISO 14644-1 Grade 3).
- $\bullet \ \ \text{ULPA filter can supply vertical air flows to the workbench, preventing the samples from being contaminated.}$
- The filter can be scanned point by point to ensure high performance, reliability and safety.

### • Maintenance-free fan system

- Forward centrifugal fan with air inflows at both sides of motor, 2.Reduces noise to a very low level
- $\bullet\,$  The fan self-cools to ensure high reliability and low energy consumption
- Optimal balance between air supply and energy consumption
- Stable air flow for safety cabinet upon precise control of fan operation







### Biological Safety Cabinet: Classic Series, Type A2

### **Product Configuration**



### **Specifications**

Model	Power (VA)	Downf low Velocity (m/s)	Inflow Velocity (m/s)	Fluorescent Lamp Intensity(Lux)	Net/Gross Weight	Interior Dimension (W*D*H)	Exterior Dimension (W*D*H)	Packing Dimension (W*D*H)	Container load (20'/40'/40'H)	Certification
HR30-IIA2	1300	0.31	0.55	≥1100	220/248(kg)	900*610*680(mm)	1100*790*2200(mm)	1155*905*1720(mm)	10/20/20	NMPA
TINSO-IIAZ	1300	0.51	0.55	21100	485.0/546.7(lbs)	35.4*24.0*26.8(in)	43.3*31.1*86.6(in)	45.5*35.6*67.7(in)	10/20/20	(CFDA)
HR40-IIA2	1300	0.28	0.55	≥1200	258/305 (kg)	1167*610*680(mm)	1360*790*2200(mm)	1415*905*1720(mm)	8/16/16	NMPA (CFDA),
TINGO IIAZ	1300	0.28	0.55	21200	568.8/672.4(lbs)	45.9*24.0*26.8(in)	53.5*31.1*86.6(in)	55.7*35.6*67.7(in)	0/10/10	CE, TUV SUD Mark









Gas tap (yellow)

Compressed air tap (blue)

Vacuum tap (grey)

Water tap (green)



1.5mm thick workbench and liner



316 stainless steel workbench and liner



VHP sterilization kit



Type A2 BSC exhaust hood





Activated carbon kit Height-adjustable support



Europe, UK and USA standard power Europe, UK and USA standard power supply plugs supply receptacles





IR sterilizer

### Biological Safety Cabinet: Classic Series, Type B2

### **Product Advantages**



- 100% exterior exhaust
- 4m corrosion-resistant corrugated hose (standard)
- Haier exterior exhaust fan (optional)
- Interlocking between BSC and exterior exhauster, enabling remote control of exterior exhauster parameters with BSC

Model		HR40-IIB2
Power (VA)		1700
Downflow Velocity		0.28
Inflow Velocity		0.55
Fluorescent Lamp Intensity (Lu	x)	≥1200
Net/Gross Weight	kg	252/308
(approx)	lbs	555.6/679.0
Internal Dimension	mm	1167*610*680
(W*D*H)	in	45.9*24.0*26.8
External Dimension	mm	1360*790*2400
(W*D*H)	in	53.5*31.1*94.5
Packing Dimension	mm	1415*905*1910
(W*D*H)	in	55.7*35.6*75.2
Container Load(20'/40'/40'H)		8/16/16
Certification		NMPA(CFDA), CE, TUV SUD Mark

External exhaust fan is optional. The size information is as follows:

Model	Net/Gross Weight (kg)	External Dimension (W*D*H)(mm)	Packing Dimension (W*D*H)(mm)
HR40- <b>II</b> B2 (External exhaust fan assembly)	25/30	640*480*350	770*710*510



Gas tap (yellow)



VHP sterilization kit



Compressed air tap (blue)



Activated carbon kit



Vacuum tap (grey)




Europe, UK and USA standard power supply plugs



Water tap (green)



Europe, UK and USA standard power supply receptacles



1.5mm thick workbench and liner



ID storiliza



316 stainless steel workbench and liner



Height-adjustable support

# Clean Bench (Laminar Flow) Safe and Reliable | EU Medical Device Certified

### **Product Advantages**

#### • Cleanliness better than Level 100:

Fire retardant glass fiber HEPA with filtration efficiency of 99.99%@0.3µm, to ensure optimal air cleanliness, meets and exceeds Grade 5 ISO 14644.1 and Grade 100 FED STD 209E standard for safer and cleaner work area

#### • Intelligent interlocking:

Intelligent linkage and interlocking design between interior light and UV lamp to prevent incorrect operation

### • Pre-cleaning function:

Pre-cleans the work space before the first use, to assist the user in protecting the samples during experiments

#### • Patented UV sterilization operation:

The timing startup operation of UV sterilization upon our patented technology provides the user more free time to improve work efficiency

### • Patented UV sterilization power-on delay:

After the UV lamp button is pressed down, sound-light alarm will remind the operator to get away immediately, and the UV lamp will be powered on after a delay of 10s to protect the operator against UV radiation

### **Product Configuration -- Horizontal Airflow**



### **Specifications**

Model	Power (w)	Fluorescent Lamp Intensity(Lux)	Net/Gross Weight (approx)	Interior Dimension (W*D*H)	Exterior Dimension (W*D*H)	Packing Dimension (W*D*H)	Container load (20'/40'/40'H)	Support Stand	Certification
LICE COOV	1200	. 700	115/145(kg)	900*530*520(mm)	970*630*1730(mm)	1105*745*1280(mm)	15/33/33	755mm high chassis	CE,
HCB-900V	1200	≥300	254/319(lbs)	35.4*20.9*20.5(in)	38.2*24.8*68.1(in)	43.5*29.3*50.4(in)	15/55/55	755mmmigricilassis	NMPA(CFDA)
HCB-1300V	1200	>300	145/171(kg)	1300*530*520 (mm)	1370*630*1730(mm)	1505*745*1280(mm)	10/25/25	755mm high chassis	CE, TUV SUD Mark NMPA(CFDA)
			320/376(lbs)	51.2*20.9*20.5(in)	53.9*24.8*68.1(in)	59.3*29.3*50.4(in)	10/25/25	7 John Thingir Chassis	
HCB-1300H	350	≥1000	145/175(kg)	1310*550*750(mm)	1380*790*1960(mm)	1465*940*1350(mm)	0/16/16	765	CE,
1105-130011	330	21000	319/385(lbs)	51.5*21.7*29.5(in)	54.3*31.1*77.2(in)	57.7*37.0*53.2(in)	8/16/16	765mm high chassis	TUV SUD Mark
LICP 1000LL	750	. 1000	165/214(kg)	1710*550*750(mm)	1780*790*1960(mm)	1865*940*1370(mm)	6/12/12	765mm high chassis	CE,
HCB-1600H	350	≥1000	363.7/471(lbs)	67.3*21.7*29.5(in)	70.1*31.1*77.2(in)	73.4*37.0*53.9(in)	0/12/12	/ OSH I HINIGH CHASSIS	NMPA(CFDA)

### **Product Configuration -- Vertical Airflow**



### Standard Operation Procedures for Biological Safety Cabinet

A Biological Safety Cabinet (BSC) is important for laboratory biosafety protection. To ensure effective biosafety protection the cabinet MUST be used in accordance with standard use guidelines. The following provides guidance on good practices and basic procedures for BSC use to ensure optimal performance and protection.

#### **Basic Operation Procedures**

- 1) Preparation
- 2) Power-on
- 3) Experiment operation
- 4) Cleaning
- 5) Power-off

### **Front Window Important Information**

- 1) When BSC is not used, the front window should be completely closed. This prevents aerosol leakage inside the cabinet. The front window glass also protects the operators when using UV lamps.
- 2) When BSC is used, the front window should be at the normal operating height at all times. When the fan is in operation, the position of the front window should not be changed from the normal height, unless any instruments or related items are placed in or removed from BSC.
- 3) The alarm will be activated whenever the front window is moved from the normal operating height.
- 4) The front window can be opened to the maximum position so as to load/unload objects/instruments. When the front window is fully open, the front window alarm will be activated. After placing the object/instrument, the front window should be fixed at the working position in time.

#### **Preparation for Use**

- 1) Prepare materials/instruments
- 2) Start BSC: press the power switch for 3 seconds to energize BSC, and switch on the UV lamp for 30 minutes for sterilization (use the UV lamp appointment function).
- 3) After complete the sterilization process, open the front window glass to the working position, and wait for the "Self-cleaning" countdown for 3 minutes. (The fan and the interior light are automatically turned on when the glass door is opened).
- 4) Wash your hands thoroughly with sterilized soap. Wear gloves for protection. Gloves should be placed outside the wrist of the lab coat rather than inside. Operators are required to wear two layers of gloves when performing high risk experiments.
- 5) Wear a clean long-sleeved lab coat. The experimental robe tied at the chest and back (similar to surgical gowns) can provide better protection than traditional lab coats. Disposable laboratory suit is required for high-risk work.
- 6) Adjust the operator's seat to the most comfortable position. It is recommended to use a height adjustable experiment seat.
- 7) Fully open the front window. Thoroughly clean the surface of the work area, the side walls, the rear wall, and the inner surface of the front window with 70% alcohol (depending on available BSC materials, or using other sanitizers), while clean the surfaces of UV lamp and power receptacle.
- Note: Do not use chlorine-containing sanitizers as this may cause corrosion on the stainless steel surface.
- 8) Clean the surface of material/instrument before placing it in the work area. When placing materials and instruments in BSC, minimize the cross-contamination in a reasonable manner, such as placing them in sub-areas by placing clean samples on the left and potentially contaminated items on the right, which is more effective to prevent cross infection.
- 9) Keep materials and instruments at least 10cm from the front window.
- 10) After all materials and instruments are organized in a proper order, adjust the front window to the normal operating height, and let the fan run for another 3 minutes to discharge the pollutants in the working area.
- 11) Minimize any indoor activities (walking, opening/closing doors, etc.), because external airflow disturbances may affect the airflow inside BSC, impairing the safety performance of BSC.

### Cleaning and power-off

- 1) Throw all biohazardous waste into biosafety bags (including the outer layers of double gloves). Seal the safety bag and dispose it properly. (If necessary, dispose the waste with a pressure-cooker.)
- 2) Clean the surfaces of all materials and instruments with 70% IPA (isopropyl alcohol solution) before being removed from BSC. It is recommended to keep the fan running during the cleaning process.
- 3) Wipe the surface of the work area, side walls, back wall, drain, etc. with a clean cloth and then scrub with water and a mild detergent. Do not scrub with any chlorine-containing detergent.
- 4) Rinse with water and wipe the detergent with a clean cloth until there is no residual detergent.
- 5) Keep the fan running for another 3 minutes to clean the work area, and then close the front window (the fan and light will automatically turn off). Turn on the UV lamp to sterilize the inside surfaces of BSC for 30 minutes. The use of UV lamp overnight will shorten its life. It is recommended to use the UV light one-touch appointment function of Haier biological safety cabinet. The UV lamp life of Haier biological safety cabinet is 8000 hours. In general, the UV lamp is changed once a year to maintain its efficacy.
- Eyes and skin should not be directly exposed to ultraviolet light. Close the front window before turning on the UV lamp.
- The UV lamp only has a bactericidal effect on the place where the light is irradiated, and it is not expected to only rely on the sterilization effect of UV lamp.

#### About the disinfectant:

- a) For stainless steel, the disinfectant can be used as long as it is a chlorine-free germicide.
- b) If the surface is coated with powder, all commonly used germicides can be used.
- Different types of germicides can be used according to the safety protection requirements during the operation time of RSC
- $6) \ Carefully \ take \ off \ the \ lab \ coat \ and \ gloves, \ and \ wash \ the \ hands \ thoroughly \ with \ sterilized \ soap.$
- 7) In the following circumstances, the user should keep in mind the characteristics of the pathogen used, to ensure the correct safety protection of BSC. Use formaldehyde purification equipment for fumigation (or adopt effective gas disinfection):
- Move/reposition BSC
- Change the type of work in BSC
- Before entering the contaminated area for maintenance (e.g. replacing the filter)

#### Maintenance plan

Maintenance tasks to be executed:

Maintenance tasks	Daily	Weekly	Monthly	Yearly		
Clean the working area	•	•	•	•		
Clean the glass and external surfaces	•	•	•	•		
Sterilize inside BSC (UV lamp)	•	•	•	•		
Check the functions	•	•	•	•		
Replace the UV lamp				•		
Conduct annual performance examination				•		
Interior light (fluorescent lamp)	Replace after use for 20,000h or find any faults					
Filter	Replace after use for 3-5 years, as the case may be, or find unaccept- able during the annual examination					



### **BSC Operation Important Precautions**

- 1) Before any experiment, the user should place the front window to the normal operating height.
- 2) If any alarm indicator is flashing, immediately stop the work and close the glass door for trouble shooting. Air sensor tracks the air down flow velocity and inflow velocity as indicated by the LCD display. When the inflow velocity drops below the failure point, the abnormal alarm for air flow is activated.
- 3) Make sure that the front and rear airflow grids are not blocked by your arms or other objects.
- 4) Work as much as possible from a clean work area, and then gradually move to the side where the pollutant or toxic substance is placed. Operate in accordance with the principle of isolation from clean to contaminated materials/instruments. When using samples placed in a safety cabinet, only one type can be used at a time. Cover the sample used before using another sample.
- 5) When working in BSC, operate as close as possible to the inside of BSC, at least 15cm away from the front air inflow grid. Move open tubes and bottles horizontally if possible to avoid spillage. Immediately after use, place empty test tubes and test bottles in the collection bag in BSC.
- 6) Sterilize the inoculating loop to avoid cross-infection of biological materials. It is recommended to use an infrared sterilizer. Try not to use Bunsen burners as much as possible. Alcohol lamps are not allowed.
- 7) Perform a disinfection process for the surface when removing contaminants from BSC.
- 8) Be careful when you move or remove objects from and into BSC. Slowly move the arm from and into the working area of BSC perpendicularly to the opening direction of the working area.
- 9) Cover the workbench surface and the water collection basin with a disinfectant, and wait 10 to 15 minutes. Wipe off excess germicide with a sponge or cloth soaked with a purifying agent.
- 10) Place the germicide discharged from BSC in a suitable container and use an autoclave. When the effluent is cleaned, replace the outer gloves with new ones. Allow the cabinet to vent for a few minutes and autoclave all contaminants (including gloves, cloth and sponge).
- 11) When using an aerosol-generating instrument, place it inside BSC as far as possible from the test sample.
- 12) Keep clean materials at least 15 cm away from aerosol generating instruments/objects, to minimize the cross-contamination.
- 13) Cover the vessel/sample with a lid/sample tray to prevent it from being impacted by the down flow.
- 14) Avoid using a centrifuge, mixer, ultrasonic washer or other devices that can generate turbulent airflows. Always use it, if inevitable, far from the back plate of BSC.
- 15) If a vacuum pipe is used, a cartridge filter should be placed between the vacuum pump and the cock valve, to protect the building's vacuum system from biological hazards.

### Haier Biomedical

### **Summary of Specifications**

Model	Power (VA)	Downflow Velocity(m/s)	Inflow Velocity(m/s)	Fluorescent Lamp Intensity(Lux)	Net/Gross Weight(approx)	Interior Dimension (W*D*H)	Exterior Dimension (W*D*H)	Packing Dimension (W*D*H)	Container load (20'/40'/40'H)	Support Stand	Certification
loT Series Biological Safety Cabinet											
HR1200-IIA2-X	1600	0.3	0.45	≥1300	280/340(kg)	1230*600*655(mm)	1336*845*2120(mm)	1400*925*1665(mm)	8/16/16	680-900mm adjustbale	NMPA(CFDA), CE,TUV SUD Mark
111/1200-IIA2-A	1000				617.3/749.6(lbs)	48.4*23.6*25.8(in)	52.6*33.3*83.5(in)	55.1*36.4*65.6(in)			
HR1500-IIA2-X	1670	0.3	0.45	≥1300	320/400(kg)	1530*600*655(mm)	1636*845*2120(mm)	1700*925*1665(mm)	6/12/12	680-900mm adjustbale (	NMPA(CFDA), CE,TUV SUD Mark
TIKISOO IIAZ X	1070				705.5/881.8(lbs)	60.2*23.6*25.8(in)	64.4*33.3*83.5(in)	66.9*36.4*65.6(in)			
HR1800-IIA2-X	1850	0.3	0.45	≥1100	380/465(kg)	1830*600*655(mm)	1936*845*2120(mm)	2000*925*1665(mm)	6/12/12	680-900mm adjustbale	NMPA(CFDA), CE,TUV SUD Mark
111/1000-IIA2-A					837.8/1025.1(lbs)	72.0*23.6*25.8(in)	76.2*33.3*83.5(in)	78.7*36.4*65.6(in)			

Stainless Steel Arm Rest is removable, width of 60 mm

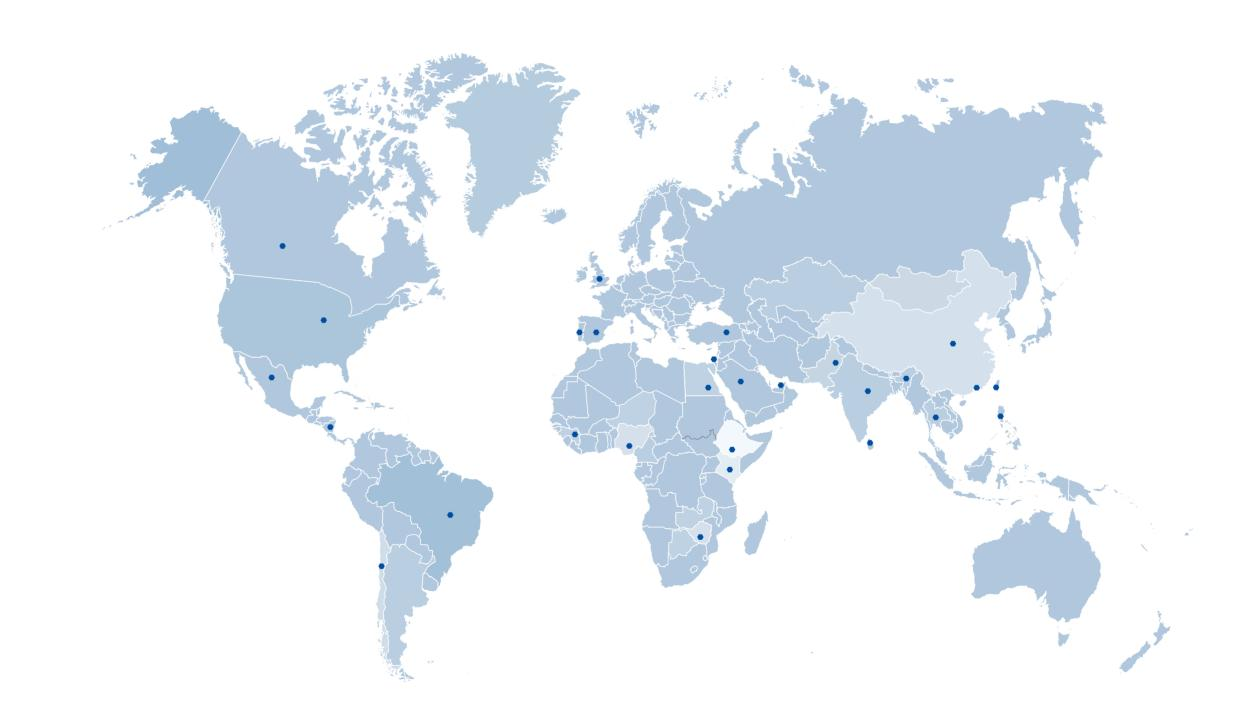
Model	Power (VA)	Downflow Velocity (m/s)	Inflow Velocity (m/s)	Fluorescent Lamp Intensity(Lux)	Net/Gross Weight(approx)	Interior Dimension (W*D*H)	Exterior Dimension (W*D*H)	Packing Dimension (W*D*H)	Container <b>l</b> oad (20'/40'/40'H)	Support Stand	Certification
Biological Safety Cabinet											
HR30-IIA2	1300	0.31	0.55	≥1100	220/248(kg)	900*610*680(mm)	1100*790*2200(mm)	1155*905*1720(mm)	10/20/20	680mm	NMPA (CFDA)
					485.0/546.7(lbs)	35.4*24.0*26.8(in)	43.3*31.1*86.6(in)	45.5*35.6*67.7(in)			
HR40-IIA2	1300	0.28	0.55	≥1200	258/305(kg)	1167*610*680(mm)	1360*790*2200(mm)	1415*905*1720(mm)	8/16/16	680mm	NMPA (CFDA),CE, TUV SUD Mark
	1300		0.55		568.8/672.4(lbs)	45.9*24.0*26.8(in)	53.5*31.1*86.6(in)	55.7*35.6*67.7(in)	8/16/16		
HR40-IIB2 170	1700	0.28	0.55	≥1200	252/308(kg)	1167*610*680(mm)	1360*790*2400(mm)	1415*905*1910(mm)	8/16/16	680mm	NMPA (CFDA),CE, TUV SUD Mark
	1700	0.20	0.55		555.6/679(lbs)	45.9*24.0*26.8(in)	53.5*31.1*94.5(in)	55.7*35.6*75.2(in)			
HR900-IIA2 140	1400	0.33	0.55	≥900	270/293(kg)	920*620*650(mm)	1080*845*2160(mm)	1145*920*1690(mm)	12/24/24	680-900mm adjustbale	NMPA(CFDA) CE, TUV SUD Mark
	1400	0.55			595.3/646(lbs)	36.2*24.4*25.6(in)	42.5*33.3*85.0(in)	45.1*36.2*66.5(in)			
HR1200-IIA2	1500	0.34	0.55	≥900	320/339(kg)	1220*620*650 (mm)	1380*845*2160(mm)	1470*920*1690(mm)	8/16/16	680-900mm adjustbale	NMPA(CFDA) CE, TUV SUD Mark
					705.5/747(lbs)	48.0*24.4*25.6(in)	54.3*33.3*85.0(in)	57.9*36.2*66.5(in)			
HR1200-IIA2-D	1600	0.30	0.45	≥1000	320/339(kg)	1310*620*630 (mm)	1380*845*2160(mm)	1470*920*1690(mm)	8/16/16	680-900mm adjustbale	CE, TUV SUD Mar
					705.5/747(lbs)	51.6*24.4*24.8(in)	54.3*33.3*85.0(in)	57.9*36.2*66.5(in)			
HR1200-llA2-S 1	1600	0.30	0.45	≥1000	320/339(kg)	1310*620*630 (mm)	1380*845*2160(mm)	1470*920*1690(mm)	8/16/16	680-900mm adjustbale	CE, TUV SUD Mark
	1000				705.5/747(lbs)	51.6*24.4*24.8(in)	54.3*33.3*85.0(in)	57.9*36.2*66.5(in)			
HR1500-IIA2	1300	0.31	0.55	≥900	360/393(kg)	1520*620*650(mm)	1680*845*2160(mm)	1755*920*1690(mm)	6/12/12	680-900mm adjustbale	NMPA(CFDA) CE, TUV SUD Mark
					793.7/866.4(lbs)	59.9*24.4*25.6(in)	66.1*33.3*85.0(in)	69.1*36.2*66.5(in)	0/12/12		

Stainless Steel Arm Rest is removable, width of 60 mm

Model	Power (w)	Fluorescent Lamp Intensity(Lux)	Net/Gross Weight(approx)	Interior Dimension (W*D*H)	Exterior Dimension (W*D*H)	Packing Dimension (W*D*H)	Container load (20'/40'/40'H)	Support Stand	Certification		
Clean Bench											
			115/145(kg)	900*530*520(mm)	970*630*1730(mm)	1105*745*1280(mm)		755mm	CE,		
HCB-900V	1200	≥300	254/319(lbs)	35.4*20.9*20.5(in)	38.2*24.8*68.1(in)	43.5*29.3*50.4(in)	15/33/33	high chassis	TUV SUD Mark NMPA(CFDA)		
1100 47001/			145/171(kg)	1300*530*520 (mm)	1370*630*1730(mm)	1505*745*1280(mm)	10/05/05	755mm	CE,		
HCB-1300V	1200	≥300	320/376(lbs)	51.2*20.9*20.5(in)	53.9*24.8*68.1(in)	59.3*29.3*50.4(in)	10/25/25		TUV SUD Mark NMPA(CFDA)		
HCB-1300H	350	≥1000	145/175(kg)	1310*550*750(mm)	1380*790*1960(mm)	1465*940*1350(mm)	0/10/110	765mm	CE, TUV SUD Mark		
11CB-130011	330	21000	319/385(lbs)	51.6*21.7*29.5(in)	54.3*31.1*77.2(in)	57.7*37.0*53.2(in)	8/16/16	high chassis	NMPA(CFDA)		
HCB-1600H	350	≥1000	165/214(kg)	1710*550*750(mm)	1780*790*1960(mm)	1865*940*1370(mm)	6/12/12	765mm	CE,		
1100 100011	330		363.7/471(lbs)	67.3*21.7*29.5(in)	70.1*31.1*77.2(in)	73.4*37.0*53.9(in)	0/12/12	high chassis	TUV SUD Mark NMPA(CFDA)		

วด/รก

# Global Sales Network



### Customer Installations

### **Virology & Microbiology**

Research of viral infectious diseases, including AIDS, SARS, avian influenza, hepatitis and encephalitis



- Institut Pasteur of Shanghai of Chinese Academy
- · Wuhan Institute of Virology, Chinese Academy of
- Pingxiang Ganxi Cancer Hospital
- Hefei Municipal CDC and Microbiology Laboratory
- Institute of Microbiology, Chinese Academy of Sciences Institute of Medical Laboratory Animals, Chinese Academy of Medical Sciences
- National CDC and Prevention, Chinese CDC and
- State Key Laboratory of Yunnan Bio-resource Conservation and Utilization
- Southwestern Chinese herbal medicine germplasm innovation and utilization of national places
- Joint Engineering Research Center • National Engineering Research Center for Solid
- Waste Recyclina Quality Control of Food and Natural Product
- Products in Yunnan Province
- And technical evaluation laboratory
- Yunnan Provincial Health Food Quality Supervision and Inspection Station
- Key Laboratory of Environmental Pollution Prevention and Control in Colleges and Universities of Yunnan Province
- Key Laboratory of Sustainable Utilization of Pseudo-ginseng Resources in Yunnan Province
- Key Laboratory of Structural Health Diagnosis of Colleges and Universities in Yunnan Province
- Key Laboratory of Environmental Soil Science of Universities in Yunnan Province (Cultivation)
- Yunnan Key Laboratory of Applied Electrochemistry
- Heilongjiang Yuntianhua Agriculture
- Changchun Institute of Applied Chemistry
- Institute of Microbiology Applications • Molecular biology of infectious diseases in
- Chongqing Medical University
- Huazhong Agricultural University, Agricultural Microbiology Key Laboratory of Molecular Virus of Qingdao
- University Sino-German Environmental Technology Center.
- Guilin Medical College Medical Biotechnology Institute of Parasitology
- National Marine Environmental Monitoring Center
- China National Tobacco Corporation
- Antibiotic Research Institute
- Chengdu Institute of Grain Storage Science • Forest pest control station
- China Type Culture Collection
- Institute of Medical Biology
- Soil Fertilizer Institute
- Marine Meteorological Science Institute
- Ministry of Agriculture Livestock Reproductive Endocrinology and Embryo Engineering
- · Animal husbandry and veterinary institute
- · Institute of Virology and Biotechnology

### **PIVASs & Hospitals**

Admixture of common drugs, antibiotics and cytotoxic drugs



- Hebei Provincial People's Hospital
- The First Affiliated Hospital of Wenzhou Medical
- Zhejiang University Affiliated Medical College
- Wuhan University People's Hospital Jingdezhen Third Hospital
- Affiliated Hospital of Qingdao University Medical
- Hebei Provincial People's Hospital
- The First Affiliated Hospital of Guangxi Medical
- Kunming General Hospital of Chengdu Military
- Region People's Liberation Army Urumqi General Hospital
- Henan Provincial People's Hospital Shanghai Ruijin Hospital
- Anhui Chinese Medicine Hospital
- Jilin University Sino-Japanese Friendship Hospital
- Jilin City Tuberculosis Hospital
- Shenyang Economic and Technological • Development Zone People's Hospital
- Dalian Children's Hospital
- The First Affiliated Hospital of China Medical University
- Zhongshan Hospital affiliated to Dalian University • Inner Mongolia Medical University Affiliated
- Heilongjiang Infectious Disease Hospital
- Jilin City Tuberculosis Hospital · Hebei University Affiliated Hospital
- Qingdao Central Hospital
- Dawu County People's Hospital
- Xiangtan Second People's Hospital
- Central South University Xiangya Hospital
- Shanghai Chest Hospital
- The First Affiliated Hospital of Anhui Medical
- Guizhou Second People's Court West China Hospital of Sichuan University
- The First Affiliated Hospital of Chongqing Medical
- Chongqing Mental Health Center
- Naniing First People's Hospital
- First Affiliated Hospital of Zhengzhou University Beijing Maternity Hospital
- 301 hospital
- Armed Police General Hospital
- Beijing Boren Hospital
- Temple of Heaven Hospital
- Beijing University First Hospital
- Hunan Provincial People's Hospital

### Colleges & Researches

Teaching and researching activities



- Jiangxi Agricultural University
- Zhongshan University
  - Tianjin University
  - Harbin Medical University
  - China Medical University • Nanchang University School of Medicine

  - Chongqing Medical University
  - Taiyuan Teachers College • Shanxi Institute of Engineering and Technology
  - Wuhan University of Light Industry
  - Wuhan University
  - Hubei University of Technology
  - Huazhong University of Science and Technology
  - Jianghan University
  - Huazhong Agricultural University
     Wuhan University of Science and

  - Technology
  - Huazhong Agricultural University
  - Huazhong Normal University · Hubei University of Technology
  - Hubei Institute of Science and Technology
  - Hubei University
  - Wuhan Institute of Technology
  - Yangtze River Fisheries Research Institute
  - South Central University for Nationalities
  - Jinan University
  - South China Agricultural University • Guangzhou Medical University
  - Zhanjiang Food and Drug Inspection Institute
  - Shenzhen University
  - Southern University of Science and Technology
  - Yunnan Provincial Institute of Parasitic
  - Xishuangbanna Tropical Botanical Garden,
  - Chinese Academy of Sciences Kunming University of Science and Technology
  - Yunnan University
  - Biodiversity laboratory
  - Southwest Forestry University Pu'er City Parasitic Disease Control Center
  - Xishuangbanna Botanical Garden
  - · Hubei Provincial Academy of Agricultural
  - Sciences Food Crops Research Institute
  - Zhongshan University
  - Hunan University of Traditional Chinese

### Medicine

### Pharmaceutical & Genetic **Engineering**

Researches of drugs, genes and bioscience



- Jiangxi Boya Biological Pharmaceutical Co., Ltd.
- Zhuhai Baorui Biological Technology Co., Ltd.
- · Tianjin Kangxiuo Biotechnology Co., Ltd. • Chongqing Precision Biotechnology Co., Ltd.
- Shanghai Berger Biotechnology Co., Ltd. • Hangzhou Shuyang Biotechnology Co., Ltd.
- Kangning Jerry Jilin Biological Co., Ltd. • Inner Mongolia Yili Pharmaceutical Co., Ltd. • Jinyu Baoling Biological Safety Cabinet
- Handan City Rongyang Safety Testing Co., Ltd.
- Hebei Wanbang Adventic Pharmaceutical Co., Ltd.
- Qingdao Huaren Pharmaceutical Co., Ltd. Qingdao Kanglitai Pharmaceutical Co., Ltd.
- Haihua Biotechnology Company Nanjing Bominda Biotechnology Co., Ltd.
- Wuhan Biological Products Research Institute
- Co., Ltd. • Hubei Health (Group) Co., Ltd.
- Hunan Ruisheng Aviation Equipment Co., Ltd. Zhuhai Yisheng Biological Pharmaceutical Co.,
- Guilin Meihui Medical Devices Co., Ltd.
- Shenzhen Pandao Biotechnology Co., Ltd. Zhejiang Kangyuyu Biotechnology Co., Ltd.
- Hangzhou Yingbai Rui Biomedical Co., Ltd. Hangzhou Anzhen Biological Technology Co.,
- · Zhejiang Wuyangtang Pharmaceutical Co., Ltd.
- Rui Rui (Hangzhou) Biotechnology Co., Ltd.
- Shanghai Zhongxi Three-dimensional
- Pharmaceutical Co., Ltd.
- Shanghai Idea Di Bio Technology Co., Ltd. • Shanghai Core Super Biotechnology Co., Ltd.
- · Suzhou Jinmeng Biotechnology Co., Ltd. • Shanghai Shengyuan Biotechnology Co., Ltd.
- Anhui Weiming Biomedical Co., Ltd.
- Nanjing Rongtai Biotechnology Co., Ltd. Jiangsu Ailand Nutrition Products Co., Ltd.
- Nanjing Laoshan Pharmaceutical Co.. Ltd. Henan Aiweidi Medical Inspection Co., Ltd.
- · Beijing Zhongtong Lanbo Clinical Laboratory Beijing Baimeite Biological Pharmaceutical Co. Ltd.
- Beijing Yisenbao Biotechnology Co., Ltd.

### **CDCs and Inspection** & Quarantine

Researches of infectious diseases, inward and outward inspection & quarantine



- · Chongqing Municipal CDC and Prevention • Animal prevention station in Urumqi
- Development Zone
- Hebei Food and Drug Administration · Gansu Provincial Bureau of Quality and
- Technical Supervision Anhui Provincial Health Department
- Tibet Entry-Exit Inspection and Quarantine Bureau
- Guizhou Provincial CDC and Prevention • Wenzhou Institute of Biomaterials and Engineering
- Shanxi Entry-Exit Inspection and Quarantine Bureau

Dalat Banner Control Center

- Shenyang Municipal CDC Liaoyang Municipal CDC and Prevention
- Xilinhot Municipal CDC New Barrhu Zuogi Disease Control Center
- Tumote Zuogi Disease Control Center Hebei Family Planning Research Institute
- Jixian County CDC and Prevention
- Shandong Provincial CDC • Huangshi Municipal CDC and Prevention
- Zhaodong County CDC
- Qiongshan Detoxification Center Guangxi District CDC
- Dongguan Municipal CDC and Prevention Wenzhou Municipal CDC and Prevention
- Wujiang District CDC Shanghai CDC
- Zhangzhou Municipal Health Planning
- Xuancheng CDC
- Hefei Municipal CDC and Prevention Xiaoxian Health and Family Planning Commission
- Lanzhou Municipal CDC Baoji Food and Drug Administration
- Shaanxi Provincial Health Planning Commission Linxia State Animal Disease Prevention
- and Control Center Ningxia Inspection and Quarantine Bureau
- Ningxia Medical University General Hospital National Cotton Textile Quality Supervision and Inspection Center
- Yunnan Provincial Health and Family Planning Commission Wenshan County CDC and Prevention
- Yunnan Provincial CDC and Prevention Hunan Provincial CDCs at all levels

### **Key laboratories**

Researches of important subjects and projects



- Human Brain Laboratory, University of Science and Technology of China
- Anhui Weiming Differential Gene Center

Evolution, Kunming Institute of Zoology

- An Affiliated Hospital Sample Library Laboratory • Anhui Key Laboratory of Hepatobiliary and Pancreatic
- National Laboratory of Gerontology Research Center • State Key Laboratory of Genetic Resources and
- Kunming Primate Research Center, Chinese Academy of Sciences Chinese Academy of Sciences-Yunnan Key Laboratory of Animal Models and Human Diseases Southwest Chinese Biodiversity Laboratory, Chinese
- Academy of Sciences-Yunnan Provincial People's National Engineering Research Center for Agricultural
- Biodiversity Applications State Key Laboratory of Yunnan Bioresource Conservation and Utilization
- Key Laboratory of Target Drug Screening and Utilization in Colleges and Universities of Yunnan Province
- Yunnan University Medical Molecular Diagnostic Engineering Research Center
- Human disease primate experimental animal model

· National Genetics Laboratory

- Biodiversity laboratory • Key Laboratory of Basic Research on Bone and Joint
- Diseases of Southern Province • Key Laboratory of Basic Research on Bone and Joint
- Diseases in Yunnan Province National Laboratory of Gerontology Research Center
- Xiangya Second Hospital Metabolic Disease Research Center Hunan Institute of Psychiatry Anhui Provincial CDC and Prevention, Biosafety Level 3 Laboratory
- Anhui Medical University Public Health Laboratory University of Science and Technology of China Human Brain Laboratory
- Anhui Unnamed Differential Gene Center
- An Affiliated Hospital Sample Library Laboratory Hefei Municipal CDC and Microbiology Laboratory Anhui Key Laboratory of Hepatobiliary and Pancreatic

Institute of Animal Science, Chinese Academy of

- Chinese Academy of Preventive Medicine Chinese Academy of Medical Sciences
- Agricultural Sciences • Shanghai Institute of Pharmaceutical Research

• Plant Protection Institute

Institute of Zoology

- Shanghai Cancer Institute Shanghai Institute of Life Sciences
- Agricultural Microbiology National Engineering Research Center • Jilin University Molecular Enzyme Engineering
- · Harbin Veterinary Research Institute Cell Biology and Tumor Cell Laboratory, Xiamen University
- Chinese Academy of Tropical Agricultural Sciences Comprehensive Utilization Research Institute, National Oceanic Administration